



This discussion paper is/has been under review for the journal Natural Hazards and Earth System Sciences (NHESD). Please refer to the corresponding final paper in NHESD if available.

Randomly distributed unit sources to enhance optimization in tsunami waveform inversion

I. E. Mulia and T. Asano

Department of Ocean and Civil Engineering, Kagoshima University, Kagoshima, Japan

Received: 24 March 2014 – Accepted: 9 May 2014 – Published: 22 May 2014

Correspondence to: I. E. Mulia (k2501920@kadai.jp)

Published by Copernicus Publications on behalf of the European Geosciences Union.

NHESD

2, 3659–3682, 2014

**Randomly distributed
unit sources to
enhance optimization
in tsunami waveform
inversion**

I. E. Mulia and T. Asano

Title Page

Abstract

Introduction

Conclusions

References

Tables

Figures

◀

▶

◀

▶

Back

Close

Full Screen / Esc

Printer-friendly Version

Interactive Discussion

Abstract

Determination of sea surface deformation generated by earthquakes is crucial to the success of tsunami modeling. Using waveforms recorded at measurement stations and assuming that the rupture velocity is much faster than the tsunami wave celerity, sea surface deformation caused by a tsunamigenic earthquake can be inferred through an inversion operation using the Green's function technique. However, this inversion method for tsunami waveforms possesses a limitation, in that the inverse matrix does not always exist because of the non-uniqueness of the solution. In addition to the large number of unknown parameters, which might produce many local optima on the misfit function measure, the search towards optimality is confined by the uniform distance of unit sources used in the regular Green's function. This study proposes a new method to both optimize the determination of the unknown parameters and introduce a global optimization method for tsunami waveform inversion. The method has been tested using an artificial tsunami source with real bathymetry data. A significant improvement is achieved by stochastically searching for an optimal distribution of unit source locations prior to the inversion.

1 Introduction

Direct observation of sea surface deformation after the occurrence of an earthquake is still difficult to obtain; therefore, its estimation is often performed by consideration of relevant seismic information or the hydrodynamic response of the sea determined from recorded tsunami waveforms. One of the most frequently used methods for determining sea surface deformation is to presume it from a fault model (Mansinha and Smylie, 1971; Okada, 1985). A more realistic approach was first proposed by Satake (1987) who analyzed recorded waveforms to infer earthquake source parameters or particularly, coseismic slip, using the Green's function technique. Even though the fault model is still required, the division of a fault into smaller sub-faults allows the slip to

Randomly distributed unit sources to enhance optimization in tsunami waveform inversion

I. E. Mulia and T. Asano

Title Page

Abstract

Introduction

Conclusions

References

Tables

Figures

◀

▶

◀

▶

Back

Close

Full Screen / Esc

Printer-friendly Version

Interactive Discussion



be estimated in a heterogeneous manner, which leads to better approximation of sea surface deformation. A simpler method was actually introduced earlier by Aida (1972) for which no prior assumption of a fault model was needed. This study is in line with that of Aida because we are more interested in estimating sea surface deformation than a slip on the fault plane. The motivation behind this is that tsunami excitation can sometimes occur as a result of various factors that are independent of the associated seismic characteristics (Geist, 2002).

More recently, several studies using tsunami waveform inversion to estimate sea surface deformation without fault model assumptions have been widely developed. The basic premise is to replace the fault model by an auxiliary basis function on unit sources, which is equivalent to the sub-fault approach by Satake (1987). For instances, Baba et al. (2005) used a simplified fault model by disregarding actual earthquake parameters to produce the initial profile on each unit source, whereas Satake et al. (2005) proposed a more direct approximation using a pyramidal shape with a flat top. Other studies by Liu and Wang (2008) and Saito et al. (2010) demonstrated attempts to use Gaussian function, whereas Wu and Ho (2011) adopted a top-hat small unit source to represent the initial profile. The same approach was proposed by Tsushima et al. (2011) and Yasuda and Mase (2013) for the more practical purpose of a tsunami early warning system.

Tsunami waveform inversion sometimes falls into an ill-posed problem, in which small errors in the observed waveforms are exceptionally amplified in the solution. Therefore, both the uniqueness and the stability of solutions are sometimes difficult to attain without appropriate treatments. Koike et al. (2003) suggested reducing the unknown parameters using the wavelet base to guarantee the uniqueness of the solution. However, they found later that the selection of the wavelet base was not straightforward. Another effort to overcome the issue was discussed by Voronina (2011). The study promoted a method to control numerical stability for the ill-posed problem in tsunami waveform inversion by means of singular value decomposition and r-solutions techniques. In this paper, we proposed a new approach to tackle the same problem by

Randomly distributed
unit sources to
enhance optimization
in tsunami waveform
inversion

I. E. Mulia and T. Asano

Title Page

Abstract

Introduction

Conclusions

References

Tables

Figures

◀

▶

◀

▶

Back

Close

Full Screen / Esc

Printer-friendly Version

Interactive Discussion



Randomly distributed unit sources to enhance optimization in tsunami waveform inversion

I. E. Mulia and T. Asano

Title Page

Abstract

Introduction

Conclusions

References

Tables

Figures

◀

▶

◀

▶

Back

Close

Full Screen / Esc

Printer-friendly Version

Interactive Discussion

determining the optimal position or spatial distribution of unit sources located around the tsunami source or epicenter. A Genetic Algorithm (GA) as a global optimization method, combined with a Pattern Search (PS) method, is employed to search the mentioned positions prior to the inversion. As the selected positions are probably located between the initial unit sources, interpolations are performed during the optimization. Therefore, the Green's function evolves dynamically at each generation of the GA and PS iteration.

2 Inversion method

Generally, the characteristics of tsunami propagation in deep water are linear. According to Satake (1987), even in shallow coastal areas, the first leading waves recorded at coastal tide gauges are still well simulated by the linear long wave model. Therefore, a typical linear non-dispersive shallow water equation is used in the forward modeling to compute time histories of sea surface elevation at the specified observation points:

$$\begin{cases} \frac{\partial \mathbf{V}}{\partial t} = -g \nabla \eta \\ \frac{\partial \eta}{\partial t} = -\nabla \cdot \{(d + \eta) \mathbf{V}\} \end{cases}, \quad (1)$$

where η is the water elevation of the tsunami, $\mathbf{V}(u, v)$ is the depth-averaged horizontal fluid velocity vector, d is the water depth, and g is gravitational acceleration. Equation (1) is completed with two types of boundary conditions, as follows:

$$\begin{cases} \mathbf{V} \cdot \mathbf{n} = \frac{g}{c} \\ \mathbf{V} \cdot \mathbf{n} = 0 \end{cases}, \quad (2)$$

where $c = \sqrt{gh}$ is the wave speed and \mathbf{n} is the unit vector normal to the boundary. The upper and lower expression in Eq. (2) represent open and closed boundary respectively.

The Green's function $G_i(x, y, t)$ indicating the recorded synthetic waveforms at a location (x, y) corresponding to the i th unit sources is then constructed. The total sea surface fluctuations at (x, y, t) can be expressed as:

$$\eta(x, y, t) = \sum_{i=1}^{i=N} w_i G_i(x, y, t), \quad (3)$$

where w_i is the weighting factor for each unit source or the unknown parameters to be determined by the inversion and N is the number of the unit source. Equation (3) is developed based on the assumption of linear superposition considering the nonlinearity for tsunamis in ocean basins to be small, such that it can be neglected (Liu and Wang, 2008). In vector notation, Eq. (3) can be reformulated as:

$$\boldsymbol{\eta} = \boldsymbol{w} \boldsymbol{G}. \quad (4)$$

Based on the least squares method, the vector of the unknown parameters \boldsymbol{w} can be acquired by solving the following inverse equation:

$$\boldsymbol{w} = (\boldsymbol{G}^T \boldsymbol{G})^{-1} \boldsymbol{G}^T \boldsymbol{\eta}. \quad (5)$$

3 Global optimization method

The ultimate purpose of a global optimization method is to find the extreme value of a given non-convex function in a certain feasible region. Following the growth of computer science, new types of optimization based on natural processes and artificial intelligence have been developed extensively and used by scientific and engineering communities. The reason for this is that the new optimization methods possess the interesting feature of being able to avoid local optimum solutions, which is something classical methods fail to do.

Randomly distributed unit sources to enhance optimization in tsunami waveform inversion

I. E. Mulia and T. Asano

Title Page

Abstract

Introduction

Conclusions

References

Tables

Figures

◀

▶

◀

▶

Back

Close

Full Screen / Esc

Printer-friendly Version

Interactive Discussion

Randomly distributed unit sources to enhance optimization in tsunami waveform inversion

I. E. Mulia and T. Asano

Title Page

Abstract

Introduction

Conclusions

References

Tables

Figures

◀

▶

◀

▶

Back

Close

Full Screen / Esc

Printer-friendly Version

Interactive Discussion



The use of global optimization methods in tsunami waveform inversion is not new, relevant discussions can be found in Piatanesi and Lorito (2007) and Romano et al. (2010). They used a simulated annealing technique to solve the inverse problems. Here, we proposed a different algorithm based on a hybrid optimization of GA and PS. The hybrid technique is preferred because global optimization methods, such as GA, are capable of exploring broader search space, but not as good in fine tuning the approximation of the expected solution. Therefore, PS is employed as a local search algorithm to locate other nearby solutions that could possibly be better than the result of the previous search by GA (Payne and Eppstein, 2005; Costa et al., 2010).

The hybrid algorithm proposed in this study works by simply treating the output of the GA optimization result as the initial condition for the PS optimization. The technique is proven effective even though more fitness function evaluation is required; hence, it costs extra computational efforts. However, parallelization of either GA or PS can be easily implemented to expedite the computing time and gain substantial performance enhancement.

The formulation of an optimization problem can be expressed as:

$$\min_{x \in X} f(x), \quad (6)$$

where $x \in X$ is the vector of design parameters, $f : X \rightarrow \mathbb{R}$ is the cost function, and $X \subset \mathbb{R}^n$ is the constraint set or bounds that can be defined as:

$$X \doteq \{x \in \mathbb{R}^n \mid l^i \leq x^i \leq u^i, i \in \{1, \dots, n\}\}, \quad (7)$$

with $-\infty \leq l^i \leq u^i \leq \infty$, for all $i \in \{1, \dots, n\}$, where l and u are the lower and upper bounds, respectively.

3.1 Genetic algorithm

GA is an optimization method that searches for an optimal value of a complex function by adopting the process of natural evolution (Goldberg, 1989). It can be categorized as

Randomly distributed unit sources to enhance optimization in tsunami waveform inversion

I. E. Mulia and T. Asano

Title Page

Abstract

Introduction

Conclusions

References

Tables

Figures

◀

▶

◀

▶

Back

Close

Full Screen / Esc

Printer-friendly Version

Interactive Discussion

a type of stochastic optimization method and as a part of artificial intelligence. In GA, the model parameters or decision variables in the optimization are first transformed into a chromosome-like data structure that later evolves to form a better individual. The most common representation of design parameters in GA, as used in this study, is their encoding into a binary string. There are three basic genetic operators in GA: selection, crossover, and mutation.

In our experiment, we develop a GA model with two different design parameters. First, we use GA to search the water elevation of each unit source without including a search of the optimum locations, i.e., similar to that of the ordinary least squares method. The lower (l) and upper (u) bounds of X are set to finite, specified, plausible values of subsidence and uplift of the water surface, respectively. Second, we use GA to search the optimal location of unit sources, while the initial water elevation is calculated using the least squares inversion. The area is bounded according to the spatial distribution of the initial unit sources or the inverse region used for the Green's function construction. Accordingly, having Λ as the constraint or the inverse region, all X are computational grids of the forward model that is an element of $\Lambda \cap X$.

We denote $k \in \mathbb{N}$ as the generation number, $A \in \mathbb{N}$ as the population size, $x_k \in X_A$ as the A individuals in the k th generation, $\chi_k \in B_A$ as the binary representation of x_k , and $\chi_{k,i}$ denotes the i th element of χ_k for $i \in \{1, \dots, A\}$, which is a binary representation of an individual in \mathbb{R}^n . The step-by-step operation of the GA is described in the following (Wetter and Wright, 2003):

Step (1): Randomize the initial population $\chi_0 \in B_A$ of A randomly generated individuals. Set B to contain all elements of $\Lambda \cap X$. Then, evaluate all x_k according to the specified cost function; thus, a fitness function $\Theta : \mathbb{N} \times B_A \rightarrow \mathbb{R}^A$ computes a fitness value of x_k .

Step (2): Select a pair of individuals with the selection function $\vartheta : \mathbb{N} \times B_A \rightarrow B_2$. Individuals with better fitness values have a higher probability of being selected.

Step (3): Swap the bits (genes) between the selected individuals (chromosomes) to produce new offspring, $\varphi : \mathbb{N} \times B_2 \times [0, 1] \rightarrow B_2$ with the crossover probability $p_r \in [0, 1]$.

Step (4): The final genetic operation is termed mutation and aims to maintain genetic diversity. The mutation function $\psi : \mathbb{N} \times B \times [0, 1] \rightarrow B$ alters a bit on individuals from its initial state.

3.2 Pattern search

Similar to GA, PS is an optimization method that does not require the gradient (derivative-free) of the problem to be optimized. The method was first introduced by Hooke and Jeeves (1961). Later, Torczon (1997) conducted studies to prove the convergence of PS using the theory of positive bases. The algorithm of PS used in this study is similar to that of Wetter and Write (2003), while the design parameters are identical to the GA optimization.

For the same optimization problem as formulated in Eq. (6), the algorithm searches a lower cost function value than $f(x_k)$, where $x_k \in X$ denotes the current iterate and $k \in \mathbb{N}$ denotes the iteration number. The search takes place on the points in the set

$$Y_k \doteq \left\{ x \in X \mid x = x_k \pm \Delta_k s^i e_i, i \in \{1, \dots, n\} \right\}, \quad (8)$$

where $\Delta_k > 0$ is the mesh size factor, $s \in \mathbb{R}^n$ is a fixed parameter to scale the design parameters, and e is the unknown approximation error. The rule to select a finite number of points in X on a mesh can be defined by:

$$M(x_0, \Delta_k) \doteq \left\{ x + m \Delta_k s^i e_i \mid i \in \{1, \dots, n\}, m \in \mathbb{Z} \right\}, \quad (9)$$

where $x_0 \in X$ is the initial iterate.

The overall procedures of PS optimization can be elaborated as follows:

Step (1): Initialize $x_0 \in X$ and $\Delta_0 > 0$, for which in our case, x_0 is obtained from the GA's output.

Step (2): If $f(x') < f(x_k)$ for some $x' \in (x_0, \Delta_k)$, then set $x_{k+1} = x'$ and $\Delta_{k+1} = \Delta_k$.

Step (3): If $f(x') \geq f(x_k)$, test all points in γ_k with x_k as a minimizer by setting $x_{k+1} = x_k$ and $\Delta_{k+1} = \frac{\Delta_k}{2}$.

The search should continue until the mesh size is small enough or equal to the user-specified threshold.

4 Numerical experiments

We have conducted numerical experiments using an artificial tsunami source propagated on an actual bathymetry profile. An area extending from 140–145° E and 35–41° N is chosen as the domain of interest. The selected domain resembles that used in most studies of tsunami waveform inversion for the 2011 Tohoku tsunami. The resolution of the numerical model is 1 arc minute, which is consistent with the resolution of the bathymetry data obtained from the ETOPO1. ETOPO1 is a global relief model of the earth's surface, which includes ocean bathymetry, available from the National Geophysical Data Center of the National Oceanic and Atmospheric Administration (Amante and Eakins, 2009). There are eight artificial observation stations associated with the actual location of gauges within the study area. The tsunami source is divided into 28 unit sources that are distributed uniformly around the actual epicenter of the 2011 Tohoku tsunami (Fig. 1).

4.1 Cost function

The selection of a cost function or misfit function is essential because it directs the fate of the optimization towards the optimal solution. Here, we use a combination of root mean square error (RMSE) and Pearson correlation coefficient (r). While the RMSE is

Randomly distributed unit sources to enhance optimization in tsunami waveform inversion

I. E. Mulia and T. Asano

Title Page

Abstract

Introduction

Conclusions

References

Tables

Figures

◀

▶

◀

▶

Back

Close

Full Screen / Esc

Printer-friendly Version

Interactive Discussion



sensitive to amplitude matching, the correlation coefficient is more sensitive to phasing between the compared series (Barnston, 1992). The RMSE serves to aggregate the individual differences of data points into a single measure of predictive power, which is defined as:

$$5 \quad \text{RMSE} = \sqrt{\frac{1}{n} \sum_{i=1}^n (d_i - y_i)^2}, \quad (10)$$

where y is the predicted value by the model, d is the measurement data for each i th data point, or in our case, the waveform generated by the artificial tsunami source, and n is the total number of data. The Pearson correlation coefficient is defined as a division of the covariance of the two variables by the product of their standard deviations:

$$10 \quad r = \frac{\sum_{i=1}^n (d_i - \bar{d}) \cdot (y_i - \bar{y})}{\sqrt{\sum_{i=1}^n (d_i - \bar{d})^2 \cdot \sum_{i=1}^n (y_i - \bar{y})^2}}, \quad (11)$$

where \bar{d} and \bar{y} represent the means of d and y , respectively. The correlation or relevance of the data is measured using the value $R = 0.5(r + 1)$ to avoid negative values in the case of a decreasing linear relationship between the compared series.

The fitness evaluation is subject to noise from various factors that might lead the optimization towards unexpected solutions. The easiest technique to overcome such problems is by means of explicit averaging over a number of samples to smooth the cost function (Jin and Branke, 2005). As the best solution or closest fit is indicated by $\text{RMSE} \rightarrow 0$ and $R \rightarrow 1$, the final cost function is a summation of the mean of the t th sample over the time window T of Eqs. (10) and (11), which can be written as:

$$20 \quad E = \sum_{k=1}^N \left[\frac{1}{T} \sum_{t=1}^T \text{RMSE}_t + (1 - R_t) \right]_k, \quad (12)$$

Randomly distributed unit sources to enhance optimization in tsunami waveform inversion

I. E. Mulia and T. Asano

Title Page

Abstract

Introduction

Conclusions

References

Tables

Figures

◀

▶

◀

▶

Back

Close

Full Screen / Esc

Printer-friendly Version

Interactive Discussion

where k denotes the respective time window and N is the total number of windows.

4.2 Basis function

A Gaussian shape with 1 m amplitude is used as the basis function for each unit source (Liu and Wang, 2008). Providing a_i as the amplitude of the i th unit source with the centroid positions of x_i and y_i , the basis function can be written as:

$$z_i(x, y) = a_i e^{-\frac{(x-x_i)^2 + (y-y_i)^2}{2\sigma^2}}, \quad (13)$$

where $z_i(x, y)$ is the initial water surface corresponding to the i th unit source, x and y are the locations of computational grids, and σ is the spread of the blob with a length of 40 km (Fig. 2). The specified length should satisfy the long wave assumption ($h/L < 0.05$), i.e., the wavelength should be greater than 20 times the average water depth.

4.3 Model development

For the first design parameters, the optimization is performed merely to search the water elevation or initial amplitudes of each unit source. For this case, the Green's function is constructed based on the initial 28 unit sources, separated by a uniform distance of 60 km, which is identical to that used in the least squares inversion. Hereafter, the first model will be termed the Genetic Algorithm Pattern Search for uniform source distribution (GAPSu). The purpose of this model is simply to compare the performance of the proposed global optimization method with the traditional least squares method in the same model design and environment.

The second design parameters aim to find the optimal locations of unit sources that, at the initial state, are distributed randomly around the tsunami source. The second model will be termed the Genetic Algorithm Pattern Search for random source distribution (GAPSr). In the GAPSr model, the amplitudes are computed using the least

Randomly distributed unit sources to enhance optimization in tsunami waveform inversion

I. E. Mulia and T. Asano

Title Page

Abstract

Introduction

Conclusions

References

Tables

Figures

◀

▶

◀

▶

Back

Close

Full Screen / Esc

Printer-friendly Version

Interactive Discussion



squares inversion and therefore, the second model is actually a combination of a deterministic and stochastic optimization. However, the selected source locations might not lay precisely in the initial 28 unit sources and thus, interpolation is required to produce the sea surface fluctuations at the observation stations. Consequently, in the GAPSr model, the Green's function evolves during the optimization. Nearest neighbor-weighted interpolation is performed for estimating the phases and amplitudes of the waveforms originating from the selected locations based on the four nearest unit sources. An example of the interpolation results, complete with statistical evaluations in terms of RMSE and r , is shown in Fig. 3. Despite the satisfying results, based on the measure of fitness shown by the interpolation method (overall RMSE < 0.048 m and $r > 0.966$), the small errors might be amplified in the solution because of the ill-posed problem. Consequently, further improvements should be made to suppress the generated errors.

An artificial tsunami source is used to test our method (Fig. 4a). It is generated from a superposition of unit sources with random amplitudes and positions located inside the inverse region. The approximation of this initial profile is performed using unconstrained, traditional, least squares inversion, GAPSu, and GAPSr. However, GAPSr is the most important part in this study and therefore, we focus our discussion on the GAPSr model. The development of the GAPSr model can be summarized as follows:

1. Construct the initial Green's function.
2. Initialize the GAPSr model by randomly distributing the unit source locations. The search of the optimal location is bounded by the area of the inverse region.
3. Perform interpolation and update the Green's function.
4. Evaluate the fitness by performing the least squares inversion.
5. After reaching the stopping criteria, the forward numerical modeling is run again for each of the optimized unit sources to avoid errors generated from the interpolation result. Subsequently, the inversion is performed for the final time.

5 Results and discussion

The GAPSu model yields a slightly better fit of waveforms compared with the least squares method (Table 1). This means that the global optimization method locates a better minimum value in the cost function, which is situated beyond the reach of the least squares method. However, the slight refinement by the GAPSu model over the least squares method makes it difficult to gauge the benefits of employing the method. This should not be a surprise because the model is applied to determine the coefficients in a linear system, which is relatively easy to solve using a conventional method. Moreover, the waveforms used to invert the initial sea surface deformation are generated from an artificial tsunami source instead of real measurements. Therefore, the linearity is well conserved and thus, the use of more advanced methods becomes redundant and unnecessary. In the study by Piatanesi and Lorito (2007), a global optimization method was successfully promoted for the case of tsunami waveform inversion. This was because the optimization method was applied to a nonlinear inverse problem of actual measurement data. Accordingly, the appraisal of such a method can be clearly defined.

Spurious uplifts and subsidence of the water surface profile are generated in both the least squares and GAPSu model results (see Fig. 4b and c). One may argue that the specified spatial resolution of the unit sources is too coarse to represent the complete form of the target source. A denser distribution of unit sources should improve the results; however, it might also introduce other problems. A large number of model parameters (unknown parameters), which are proportional to the degrees of freedom in the optimization, are liable to cause the solution to become easily entrapped in a local optimum. Without a smoothing constraint, the result of the tsunami waveform inversion might be bumpy and non-physical, especially for cases with high spatial resolution (Wu and Ho, 2011). In other studies on tsunami waveform inversion by Baba et al. (2005) and Wu and Ho (2011), an equality constraint was imposed to maintain the smoothness of the inverted parameters to satisfy the long wave assumption, while by Saito

Randomly distributed unit sources to enhance optimization in tsunami waveform inversion

I. E. Mulia and T. Asano

Title Page

Abstract

Introduction

Conclusions

References

Tables

Figures

◀

▶

◀

▶

Back

Close

Full Screen / Esc

Printer-friendly Version

Interactive Discussion



et al. (2010) the constraint was used to obtain stable solutions. However, such constraint might restrict the exploration throughout the feasible search space and render the discovery of an optimum solution more difficult. Another plausible explanation for the unsatisfactory results of the least squares and GAPSu model is simply that the uniform distance of the unit sources confines the search for optimality. This can be proven by the result of the GAPSr model, for which the same number of model parameter (28 unit sources) with random locations yields a much better estimation.

The different design parameters in the GAPSr model have considerably improved the inversion accuracy. For instance, at Gauge 1, where the best fit of the waveform is attained, the measurement of accuracy as RMSE is 0.0260, 0.0256, and 0.0094 m, and as r is 0.9973, 0.9974, 0.9996, for the least squares, GAPSu, and GAPSr models, respectively (Table 1). For further qualitative or visual assessments, comparisons of time series of the waveforms at each gauge are presented in Fig. 5. In addition, statistical evaluation results for the waveforms at all gauges are shown by scatter plots in Fig. 6. Overall, the statistical analyses on the waveforms suggest that the GAPSr model shows very good agreement with the target. These results conform to the inverted sea surface deformation resulted by the GAPSr model, which can be seen in Fig. 3d. The random location of the unit sources allows the approximation to capture the exact profile of the target source. Other than this, despite no smoothing constraint being used, the inverted sea surface deformation remains smooth and coherent.

The search for the optimal locations of the unit sources allows the least squares method to find the unique and optimal solution. Such an approach is difficult to achieve deterministically using conventional gradient methods, because there is the possibility that the constructed design parameters in the GAPSr model produce a discontinuous or non-differentiable error surface owing to the random characteristics exhibited by the artificial tsunami source (target source). The same characteristic is very likely to occur in nature. A high degree of uncertainty has been observed in tsunami sources leading to significant variations in the nearshore tsunami amplitude (Geist, 2005). Therefore, the use of the model in real case applications is encouraged to reveal the underlying

**Randomly distributed
unit sources to
enhance optimization
in tsunami waveform
inversion**

I. E. Mulia and T. Asano

Title Page

Abstract

Introduction

Conclusions

References

Tables

Figures

◀

▶

◀

▶

Back

Close

Full Screen / Esc

Printer-friendly Version

Interactive Discussion



dynamics in tsunami generation. However, as with typical stochastic methods, the proposed model cannot ensure a constant optimization response time. The solution and convergence are strongly dependent on the random initial state.

6 Conclusions

Estimations of tsunami sea surface deformation using a global optimization method with a stochastic nature have been conducted. Our numerical experiments using the GAPSu model revealed that the use of such methods for a linear system with standard design parameters, as in ordinary tsunami waveform inversions, is redundant and promotes trivial improvements. In contrast, the different design parameters in our proposed method (GAPSr), which was applied to determine the optimum location of the unit sources prior to the inversion, demonstrated considerable improvements in the accuracy. The random location of unit sources permitted the inversion to produce a more precise approximation of the initial sea surface deformation without violating the general assumption of long wave theory.

The involvement of stochastic processes in the optimization increased the ability to reveal uncertainties in the tsunami source, which are difficult to discern using deterministic approaches. However, as the signature of typical stochastic optimizations, the optimization response time is erratic because of the strong dependency on the initial state. Using a current standard desktop computer, the required computing time varied from 5 to 10 min. Thus, a more sophisticated computer would be needed to ensure the effectiveness of the method when applied in a real-time application. Nevertheless, the results have demonstrated the efficacy of the method for post-event studies of tsunamis, because it can provide better estimations of the coseismic sea surface deformation compared with traditional tsunami waveform inversion methods.

Randomly distributed unit sources to enhance optimization in tsunami waveform inversion

I. E. Mulia and T. Asano

Title Page

Abstract

Introduction

Conclusions

References

Tables

Figures

◀

▶

◀

▶

Back

Close

Full Screen / Esc

Printer-friendly Version

Interactive Discussion



References

- Aida, I.: Numerical estimation of a tsunami source, *Zisin* 2, 25, 343–352, 1972.
- Amante, C. and Eakins, W.: ETOPO1 1 arc minute global relief model: procedures, data sources and analysis, NOAA technical memorandum NESDIS NGDC-24, 19 pp., 2009.
- 5 Baba, T., Cummins, P. R., and Hori, T.: Compound fault rupture during the 2004 off the Kii Peninsula earthquake (M 7.4) inferred from highly resolved coseismic sea-surface deformation, *Earth Planets Space*, 57, 167–172, 2005.
- Barnston, A. G.: Correspondence among the correlation, RMSE, and Heidke forecast verification measures; refinement of the Heidke score, *Weather Forecast.*, 7, 699–709, 1992.
- 10 Costa, L., Santo, I., Denysiuk, R., and Fernandes, E. M. G. P.: Hybridization of a genetic algorithm with a pattern search augmented lagrangian method, In: *International Conference on Engineering Optimization*, Lisbon, Portugal, 2010.
- Geist, E. L.: Complex earthquake rupture and local tsunamis, *J. Geophys. Res.*, 107, ESE 2-1–ESE 2-16, doi:10.1029/2000JB000139, 2002.
- 15 Geist, E. L.: Local Tsunami Hazards in the Pacific Northwest from Cascadia Subduction Zone Earthquakes, US Geological Survey Professional Paper, 1661-B, 17 pp., 2005.
- Goldberg, D. E.: *Genetic Algorithms in Search, Optimization and Machine Learning*, Longman Publishing Co., New York, 1989.
- Hooke, R. and Jeeves, T. A.: Direct search solution of numerical and statistical problems, *J. Assoc. Comput. Mach.*, 8, 212–229, 1961.
- 20 Jin, Y. and Branke, J.: Evolutionary optimization in uncertain environments – a survey, *IEEE T. Evolut. Comput.*, 9, 303–317, 2005.
- Koike, N., Kawata, Y., and Imamura, F.: Far-field tsunami potential and a real-time forecast system for the Pacific using the inversion method, in: *Natural Hazards*, Kluwer Academic Publishers, 423–436, 2003.
- 25 Liu, P. L. F. and Wang, X.: Tsunami source region parameter identification and tsunami forecasting, *J. Earthq. Tsunami*, 2, 87–106, 2008.
- Mansinha, L. and Smylie, D. E.: The displacement fields of inclined faults, *B. Seismol. Soc. Am.*, 61, 1433–1440, 1971.
- 30 Okada, Y.: Surface deformation due to shear and tensile faults in a half-space, *B. Seismol. Soc. Am.*, 75, 1135–1154, 1985.

Randomly distributed unit sources to enhance optimization in tsunami waveform inversion

I. E. Mulia and T. Asano

Title Page

Abstract

Introduction

Conclusions

References

Tables

Figures

◀

▶

◀

▶

Back

Close

Full Screen / Esc

Printer-friendly Version

Interactive Discussion



Randomly distributed unit sources to enhance optimization in tsunami waveform inversion

I. E. Mulia and T. Asano

Title Page

Abstract

Introduction

Conclusions

References

Tables

Figures

◀

▶

◀

▶

Back

Close

Full Screen / Esc

Printer-friendly Version

Interactive Discussion

- Payne, J. L. and Eppstein, M. J.: A hybrid genetic algorithm with pattern search for finding heavy atoms in protein crystals, in: Proceedings of Conference on Genetic and Evolutionary Computation, Washington, DC, USA, 377–384, 2005.
- Piatanesi, A. and Lorito, S.: Rupture process of the 2004 Sumatra–Andaman Earthquake from tsunami waveform inversion, *B. Seismol. Soc. Am.*, 97, S223–S231, doi:10.1785/0120050627, 2007.
- Romano, F., Piatanesi, A., Lorito, S., and Hirata, K.: Slip distribution of the 2003 Tokachi-oki Mw 8.1 earthquake from joint inversion of tsunami waveforms and geodetic data, *J. Geophys. Res.* 115, B11313, doi:10.1029/2009JB006665, 2010.
- Saito, T., Satake, K., and Furumura, T.: Tsunami waveform inversion including dispersive waves: the 2004 earthquake off Kii Peninsula, Japan, *J. Geophys. Res.*, 115, B06303, doi:10.1029/2009JB006884, 2010.
- Satake, K.: Inversion of tsunami waveforms for the estimation of fault heterogeneity: method and numerical experiments, *J. Phys. Earth*, 35, 241–254, 1987.
- Satake, K., Baba, T., Hirata, K., Iwasaki, S., Kato, T., Koshimura, S., Takenaka, J., and Teraada, Y.: Tsunami source of the 2004 off the Kii Peninsula earthquakes inferred from offshore tsunami and coastal tide gauges, *Earth Planets Space*, 57, 173–178, 2005.
- Torczon, V. J.: On the convergence of pattern search algorithms, *SIAM J. Optimiz.*, 7, 1–25, 1997.
- Tsushima, H., Hirata, K., Hayashi, Y., Tanioka, Y., Kimura, K., Sakai, S., Shinohara, M., Kanazawa, T., Hino, R., and Maeda, K.: Near-field tsunami forecasting using offshore tsunami data from the 2011 off the Pacific coast of Tohoku Earthquake Hiroaki Tsushima, *Earth Planets Space*, 63, 821–826, 2011.
- Voronina, T.: Reconstruction of initial tsunami waveforms by a truncated SVD method, *J. Inverse Ill-Pose. P.*, 19, 615–629, 2011.
- Wetter, M. and Wright, J.: Comparison of a generalized pattern search and a genetic algorithm optimization method, in: Proceedings of the Eighth IBPSA Conference, vol. III, edited by: Augenbroe, G. and Hensen, J., Eindhoven, 1401–1408, 2003.
- Wu, T.-R. and Ho, T.-C.: High resolution tsunami inversion for 2010 Chile earthquake, *Nat. Hazards Earth Syst. Sci.*, 11, 3251–3261, doi:10.5194/nhess-11-3251-2011, 2011.
- Yasuda, T. and Mase, H.: Real-Time tsunami prediction by inversion method using offshore observed GPS buoy data: Nankaido, *J. Waterw. Port C.-ASCE*, 139, 221–231, doi:10.1061/(ASCE)WW.1943-5460.0000159, 2013.

Randomly distributed unit sources to enhance optimization in tsunami waveform inversion

I. E. Mulia and T. Asano

Title Page

Abstract

Introduction

Conclusions

References

Tables

Figures

◀

▶

◀

▶

Back

Close

Full Screen / Esc

Printer-friendly Version

Interactive Discussion



Table 1. Summary of statistical evaluations based of the proposed cost function.

Station	Least squares		GAPSu		GAPSr	
	RMSE	r	RMSE	r	RMSE	r
Gauge 1	0.0260	0.9973	0.0256	0.9974	0.0094	0.9996
Gauge 2	0.0375	0.9876	0.0375	0.9877	0.0099	0.9992
Gauge 3	0.0822	0.9744	0.0792	0.9761	0.0250	0.9976
Gauge 4	0.0646	0.9809	0.0643	0.9811	0.0203	0.9982
Gauge 5	0.0600	0.9829	0.0591	0.9835	0.0180	0.9984
Gauge 6	0.0659	0.9854	0.0653	0.9857	0.0241	0.9981
Gauge 7	0.0937	0.9954	0.0940	0.9954	0.0417	0.9992
Gauge 8	0.0354	0.9879	0.0346	0.9885	0.0114	0.9987

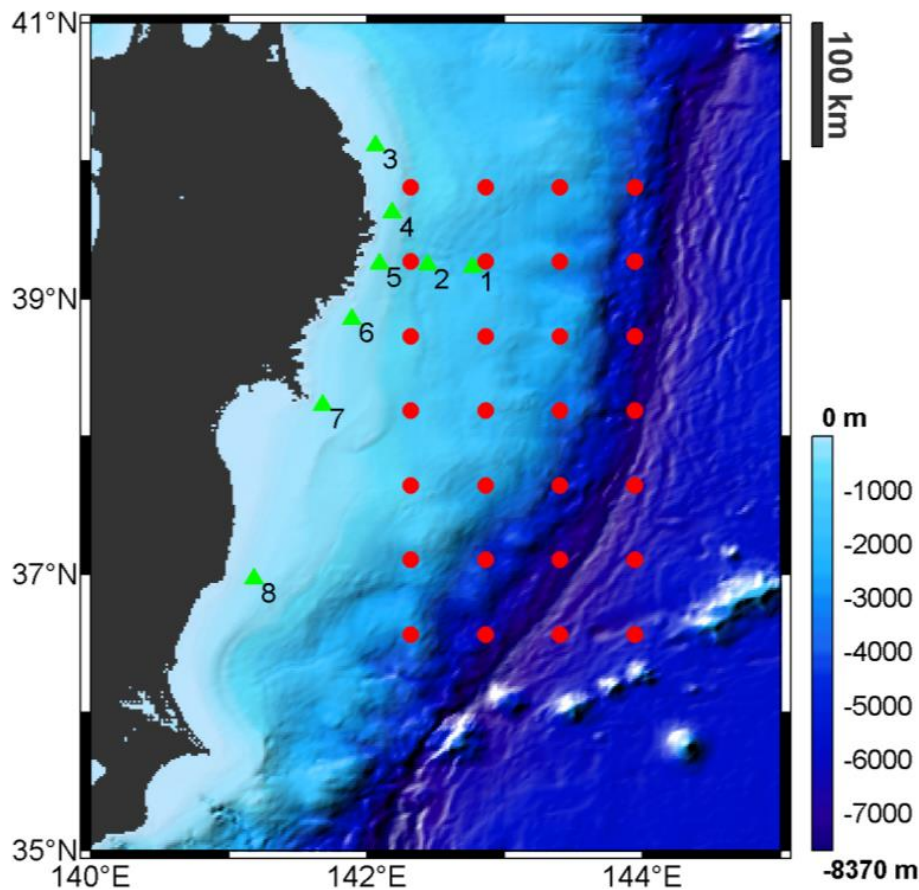


Figure 1. Study area and bathymetry profile. Red dots indicate unit sources located throughout the inverse region. Green triangles with numbers are artificial observation stations.

Randomly distributed unit sources to enhance optimization in tsunami waveform inversion

I. E. Mulia and T. Asano

Title Page

Abstract

Introduction

Conclusions

References

Tables

Figures

◀

▶

◀

▶

Back

Close

Full Screen / Esc

Printer-friendly Version

Interactive Discussion

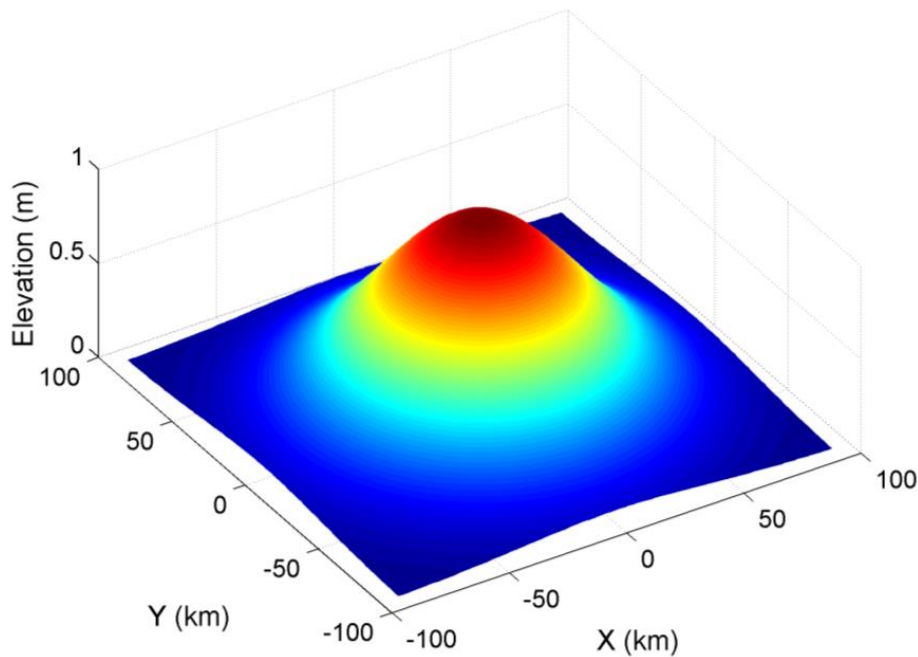


Figure 2. Gaussian basis function.

**Randomly distributed
unit sources to
enhance optimization
in tsunami waveform
inversion**

I. E. Mulia and T. Asano

Title Page

Abstract

Introduction

Conclusions

References

Tables

Figures

◀

▶

◀

▶

Back

Close

Full Screen / Esc

Printer-friendly Version

Interactive Discussion

Randomly distributed unit sources to enhance optimization in tsunami waveform inversion

I. E. Mulia and T. Asano

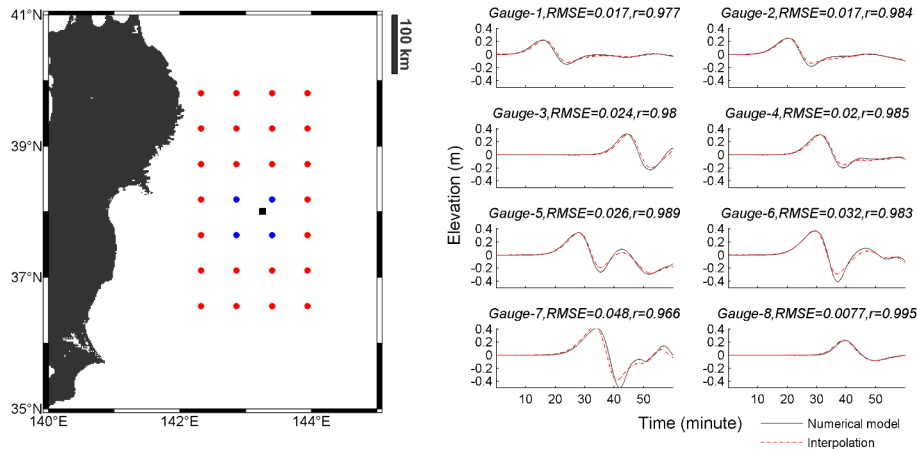


Figure 3. Waveform interpolation. Left-hand figure shows selected location of a unit source indicated by a black square. Blue dots represent the four nearest unit sources used in the interpolation. Right-hand figures are comparisons of waveforms between numerical model (solid black line) and interpolation (dashed red line) at the artificial gauges.

Title Page

Abstract

Introduction

Conclusions

References

Tables

Figures

◀

▶

◀

▶

Back

Close

Full Screen / Esc

Printer-friendly Version

Interactive Discussion

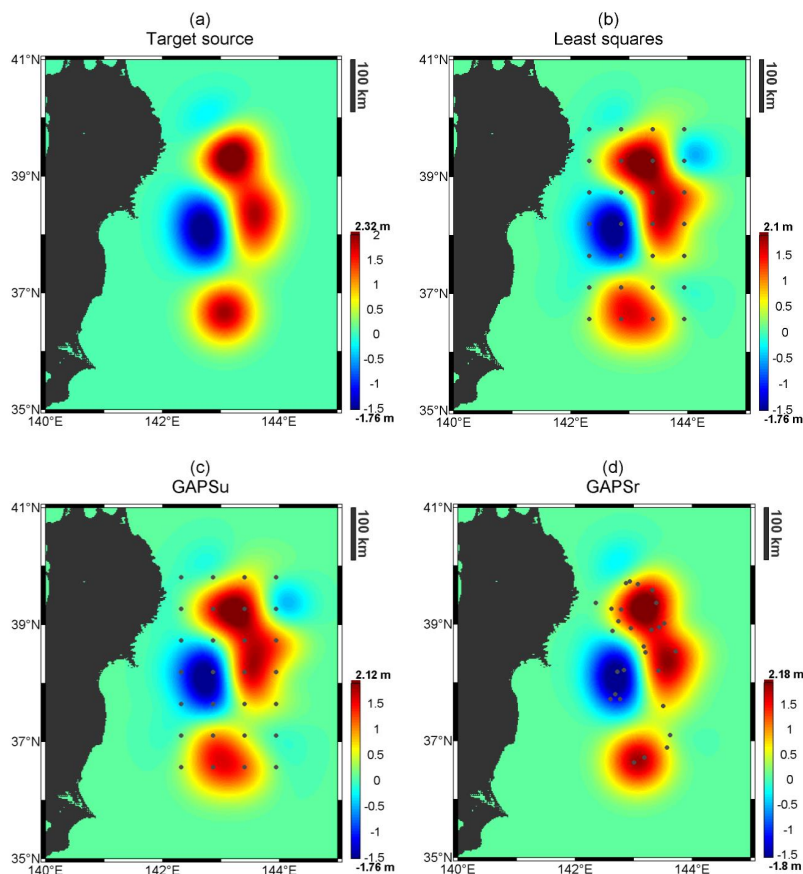


Figure 4. Sea surface deformation. Gray dots indicate the centroid of unit sources. **(a)** Artificial tsunami source as the target to be approximated, **(b)** inverted source using least squares method, **(c)** GAPSu model, **(d)** GAPSr model.

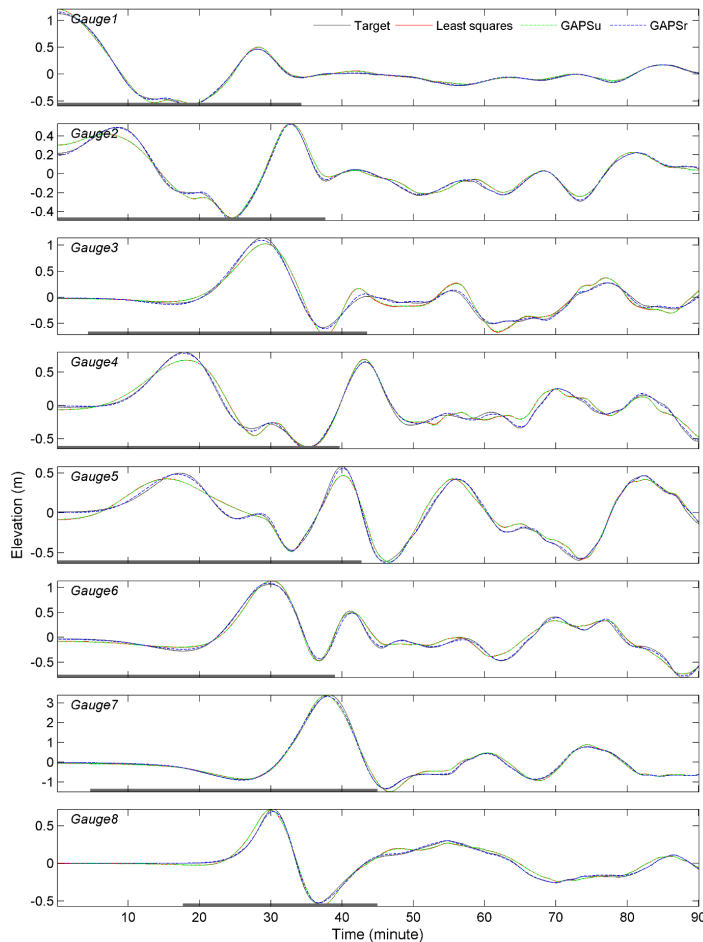


Figure 5. Comparison of waveforms at Gauges. Gray bar above the time axis indicates the time range for the inversion.

Randomly distributed unit sources to enhance optimization in tsunami waveform inversion

I. E. Mulia and T. Asano

Title Page

Abstract

Introduction

Conclusions

References

Tables

Figures

◀

▶

◀

▶

Back

Close

Full Screen / Esc

Printer-friendly Version

Interactive Discussion

Randomly distributed unit sources to enhance optimization in tsunami waveform inversion

I. E. Mulia and T. Asano

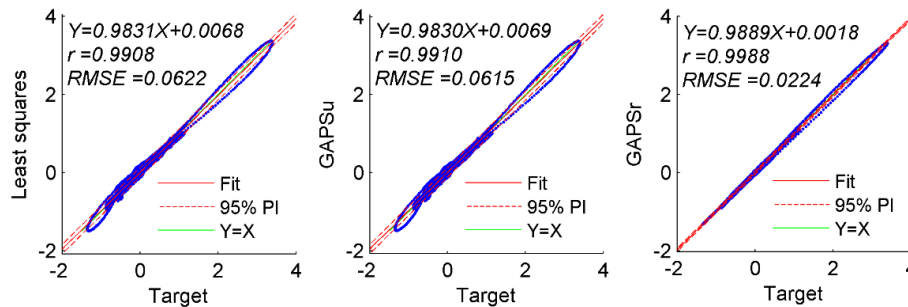


Figure 6. Scatter plots of each inversion method with respect to the waveforms of the target source at all gauges.

[Title Page](#)
[Abstract](#)
[Introduction](#)
[Conclusions](#)
[References](#)
[Tables](#)
[Figures](#)
[◀](#)
[▶](#)
[◀](#)
[▶](#)
[Back](#)
[Close](#)
[Full Screen / Esc](#)
[Printer-friendly Version](#)
[Interactive Discussion](#)