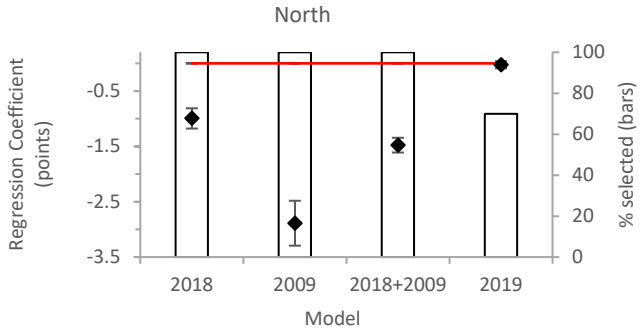
North
Regression Coefficient (points)
% selected (bars)
-0.5
-1.5
-2.5
-3.5
100
80
60
40
20
0
2018
2009
2018+2009
2019
Model

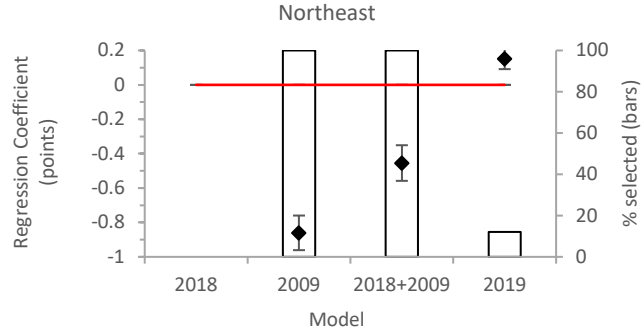
Northeast
Regression Coefficient (points)
% selected (bars)
0.2
0
-0.2
-0.4
-0.6
-0.8
-1
100
80
60
40
20
0
2018
2009
2018+2009
2019
Model

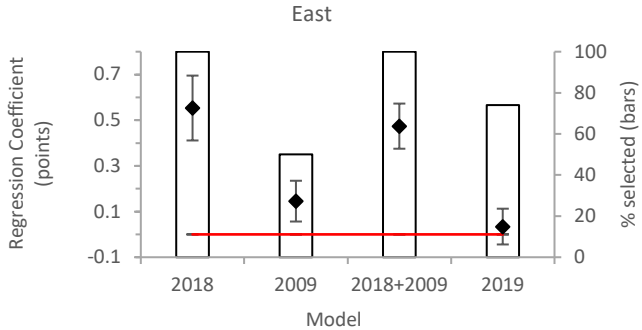
East
Regression Coefficient (points)
% selected (bars)
0.7
0.5
0.3
0.1
-0.1
100
80
60
40
20
0
2018
2009
2018+2009
2019
Model

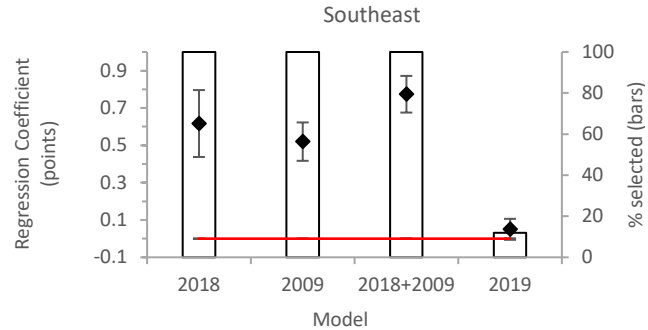
Southeast
Regression Coefficient (points)
% selected (bars)
0.9
0.7
0.5
0.3
0.1
-0.1
100
80
60
40
20
0
2018
2009
2018+2009
2019
Model

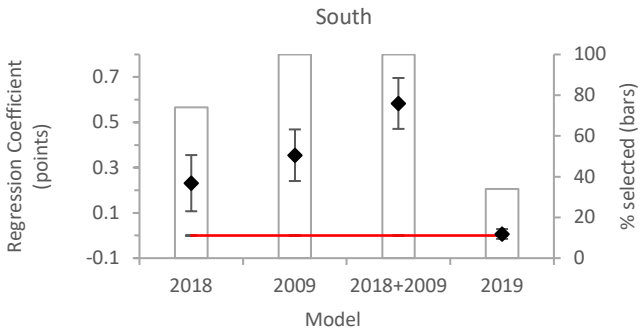
South
Regression Coefficient (points)
% selected (bars)
0.7
0.5
0.3
0.1
-0.1
100
80
60
40
20
0
2018
2009
2018+2009
2019
Model

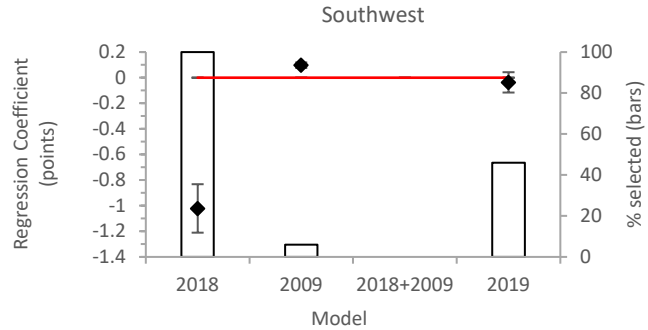
Southwest
Regression Coefficient (points)
% selected (bars)
0.2
0
-0.2
-0.4
-0.6
-0.8
-1
-1.2
-1.4
100
80
60
40
20
0
2018
2009
2018+2009
2019
Model

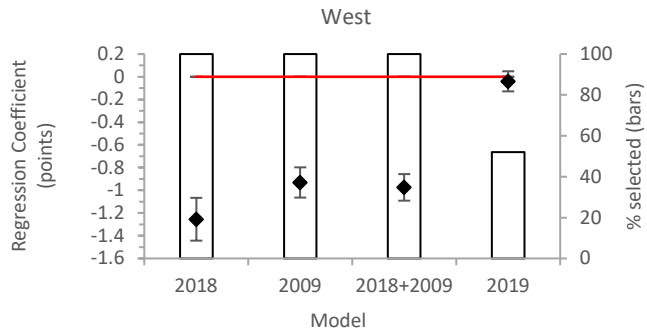
West
Regression Coefficient (points)
% selected (bars)
0.2
0
-0.2
-0.4
-0.6
-0.8
-1
-1.2
-1.4
-1.6
100
80
60
40
20
0
2018
2009
2018+2009
2019
Model

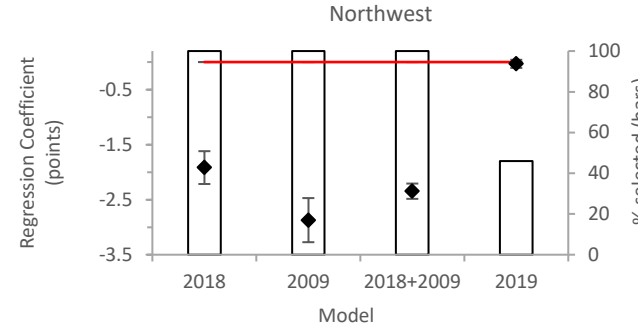
Northwest
Regression Coefficient (points)
% selected (bars)
-0.5
-1.5
-2.5
-3.5
100
80
60
40
20
0
2018
2009
2018+2009
2019
Model